

Electric - Qmax 85 m<sup>3</sup>/h - 1416 l/min (374 USgpm) - Hmax 35 m (115 ft) Code 8381064146



Indicative picture of the product

### **Product Data**

Suction port

Threaded - 3" ISO 228 (BSP)

Delivery port

Threaded - 3" ISO 228 (BSP)

85 m<sup>3</sup>/h - 1416 l/min (374 USgpm)

35 m (115 ft)

Solids handling

27 mm (1 ")

Motor power

7,5 kW - 10 HP

Motor type

**IEC** standard

Winding for inverters

**Cast iron frame** 

Motor brand

**WEG W22 Premium** 

Weight

140 ka

# Close-coupled self-priming centrifugal pump with electric motor

#### **Characteristics**

The J series self-priming centrifugal pumps are used in applications where a rapid priming capacity is required from demanding suction heights combined with the ability to transfer and manage polluted fluids, dirty and abrasives with suspended large diameter solids. The system is based on an inspectable pump casing which also acts as a water tank allowing a first quick priming without auxiliary systems, simplifying management of the system and reducing the time for maintenance. Within the physically permitted suction height limits, J pumps are a more comfortable and reliable solution than submersible pumps and vertical submersed impeller pumps.

### **Benefits**

#### 1) Rapid self-priming

Without foot valve up to a height of 7.5 m (24.5 ft)

#### 2) High resistance

To abrasive liquids which are turbid and sandy

#### 3) Semi-open impeller

High thickness casting impact resistant

#### 4) Wear plate

Easily replaceable stainless steel wear plate, front to the impeller

#### 5) Easy maintenance

Removable front cover for direct access to the impeller

## **Applications**

clean, dirty, sandy, muddy, neutral, alkaline, acidic liquids; low viscous petroleum products, solvents even if dirty; milk of lime, caustic soda; washing, cooling, recirculation, smoke scrubbing.

#### Treatment:

pumping polluted corrosive wastewater containing sand, mud or solids in suspension; dosing neutralizing liquids; pumping out settled sludge.

loading and unloading; bilge pumping; washing, firefighting, stripping, sanitary duty and circulation.

#### Agriculture:

surface irrigation; liquid manure oxygenation; transfer and spraying liquid manure or fertilizers; distribution of liquid animal feed; transfer of wine must; washing.

Varisco S.r.I. has certified its Quality, Environment and Safety Management System in accordance with the requirements of the international standard ISO 9001-14001-45001, recognized by the Lloyd Register.



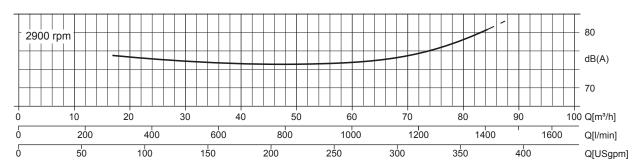
### PERFORMANCE CURVES

Test according to UNI EN ISO 9906 standard - level 2B Test liquid: clean water, density 1.000 kg/m³ Spherical solids handling: D.27 mm (1 ")

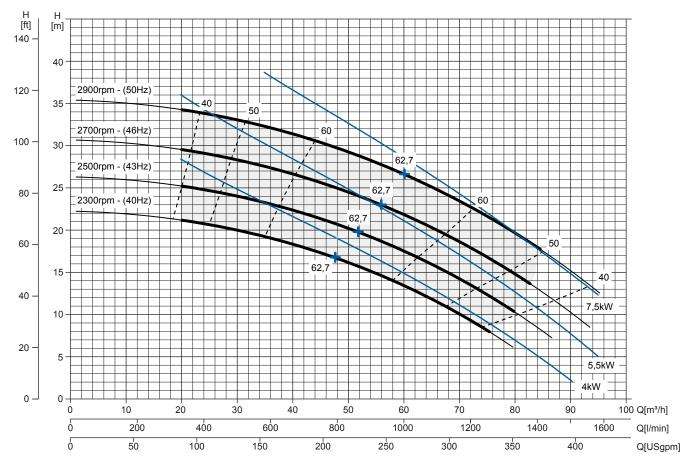
Priming time (2.900 rpm): **26s from 1,5 m (5 ft)** Installed power: **7,5 kW - 10 HP (2900 rpm)** 

#### **Noise Curve**

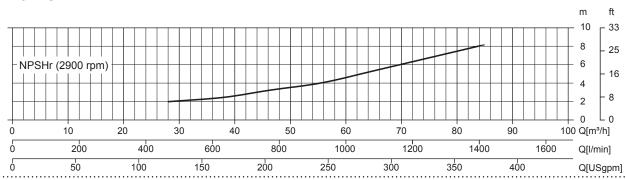
#### dB(A)=max noise level at 1 m



# **Multiple Speed Curve**



#### **NPSHr Curve**





## **TECHNICAL DATA**

P	п	m	n
	u		ν

Pump model	J 3-180 F20
Qmax [2,900 rpm]	85 m³/h - 1416 l/min (374 USgpm)
Hmax [2,900 rpm]	35 m (115 ft)
Suction port	Threaded - 3" ISO 228 (BSP)
Delivery port	Threaded - 3" ISO 228 (BSP)
Impeller type	Semi-open, 3 vanes
Solids handling	27 mm (1 ")
Casing	cast iron EN 1563 EN-GJS-500
Impeller	stainless steel inox ASTM A351 CF3M
Wear plate	stainless steel ASTM A351 CF3M
Non-return valve	Check-valve, PTFE
Shaft	Stainless steel SAF 2205
Mechanical seal	Silicon carbide / Silicon carbide
Elastomers	PTFE
Lubrication	Grease

### Motor

• • • • • • • • • • • • • • • • • • • •		• • • • • • • • • • • • • • • • • • • •	
Mains supply (Three-phase)	380 VD/660 VY ± 5%	400 VD/690 VY ± 10%	415 VD ± 5%
Frequency (Nominal speed)		50 Hz ± 3% / 2.900 rpm	
Absorbed current	14,4/8,27 A	14,1/8,18 A	13,9/8,02 A
Starting Current Is/In	8	8.5	9
Efficiency (100%)	90,1% ( IE3 )	90,3% ( IE3 )	90,3% ( IE3 )
Model		WEG W22 Premium	
Standards		IEC 60034-1	
Construction		cast iron, TEFC	
Mounting arrangement		IM 2001 B35	
No. poles		2	
Rated power		7,5 kW - 10 HP	
Degree of protection		IP55	
Markings		CE, UL, CSA, EAC	
Insulation class/Temperature		F/80°K	
Duty type	Varial	Continuous - S1 ble - suitable for inverter use (30-50 Hz)	
Temperature sensors		PTC, available as option	

### Arrangement

Model	Close-coupled N
Dimensions	356 x 867 x 491 mm (14 x 34 x 19")
Coating	Polyurethane enamel, average thickness of 100 μm
Color	RAL 5010 blue (standard)
Features	Close-coupled with rigid coupling "N"
Height connection	0,3 m (13")

### **Optionals**

Flanged ports DN80 PN16 EN1092-1 Type B	cod. 10042791
Flanged ports 3" ANSI B16.1 Class 125 R.F.	cod. 10042827
Automatic mechanical seal greaser	cod. 10008316
Integrated VSD motor inverter	Available by 2021

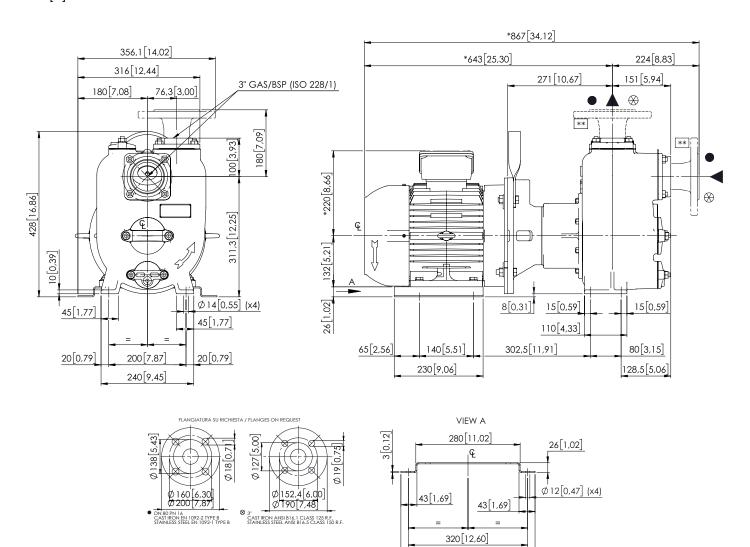
#### Weigh

Net weight	140 kg



### **DIMENSIONS**

mm [in]



### **PACKAGING DIMENSIONS**

#### **Dimensions**

JE 3-180 F20 NT20 (L x W x H mm) Gross weight (pump + packing) 720 x 270 x 480 + BOX 150 Kg

360[14,17]

